# Design & Brand Presetation

We inject Creativity & Strategy For Measurable Results



# Table of Content

01 —

Primary logo

04 —

Logo Sketching process

**07** —

Brand colors

02 —

Logo Meaning

05 —

Logo Variation and Container

08 —

Typography and Typefaces

03 —

**Logo Structure** 

06 —

Mark Variation and Container

09 —

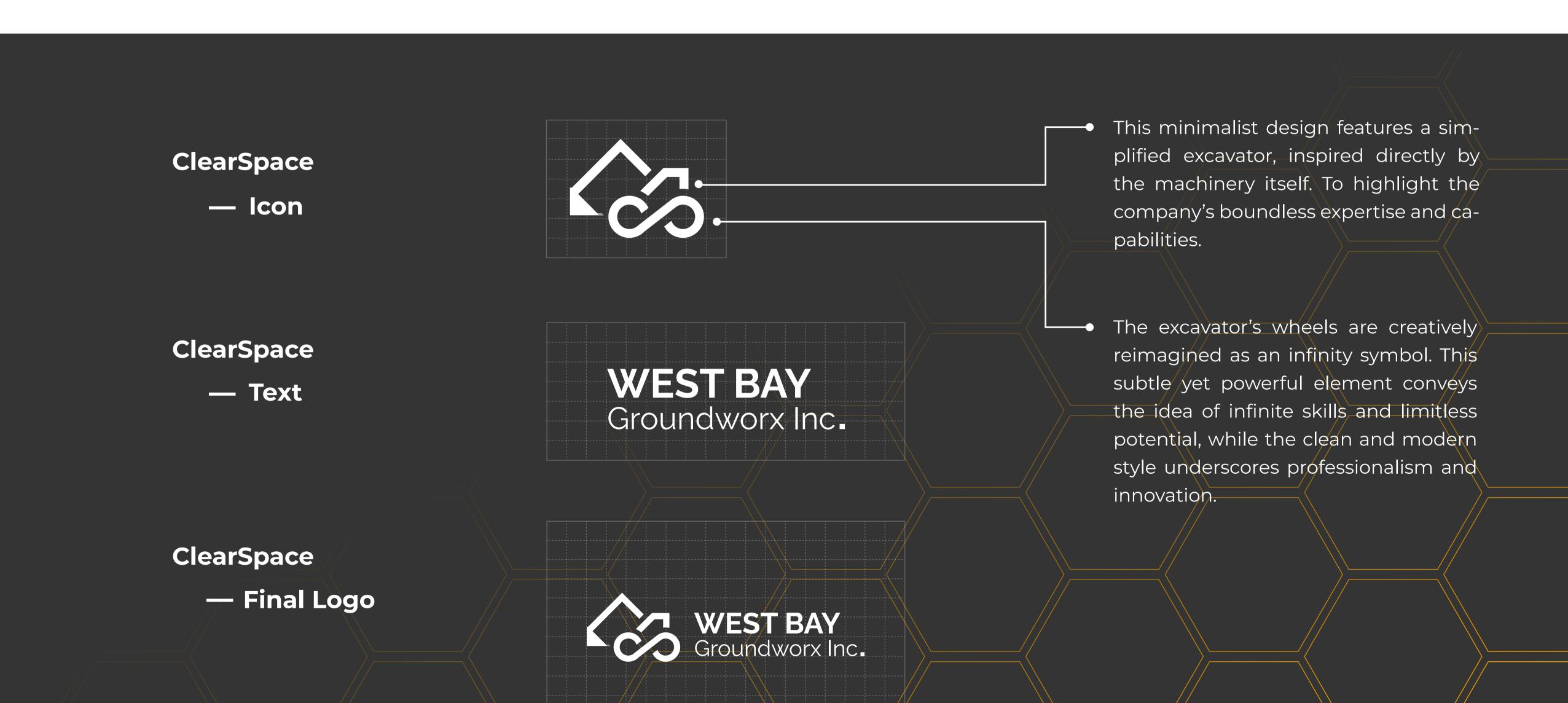
Mockups







### Logo Meaning






#### Logo Structure





# Logo Sketching Process

The sketching process is a crucial step in logo design as it allows for the exploration and refinement of ideas before committing to a digital format. Sketching enables designers to experiment with shapes, concepts, and compositions freely, fostering creativity and innovation. It serves as a foundation for developing a cohesive design by testing various iterations and identifying what works visually and conceptually. This hands-on approach saves time in the long run, as it helps pinpoint the strongest ideas early on, ensuring the final logo is both impactful and well thought out.





### Logo Variation and Container
















#### **Mark Variation and Container**





#### **Brand Colors**





## Typography and Typeface

#### Primary Font

# Raleway

Raleway is an elegant sans-serif typeface family. Initially designed by Matt McInerney as a single thin weight, it was expanded into a 9 weight family.

36pt

18pt SUBTITLE

**11**pt

SubtitleLorem ipsum dolor sit amet, consectetuer adipiscing elit, sed diam nonummy nibh euismod tincidunt ut laoreet dolore magna aliquam erat volutpat. Ut wisi enim ad minim veniam, quis nostrud exerci tation ullamcorper suscipit lobortis nisl ut aliquip ex ea commodo consequat. Duis autem .

WEST BAYING WORK GROUNDS



